



The integration of sophistication and technical evolution. Introducing our innovative Z series.

Luxman's new generation Z series integrated amplifiers.

The L-507Z is the debut model heralding our new generation of amplifier products.

Featuring our newly developed LIFES amplification feedback engine, we look towards the future of Luxman.


This amplifier has realized a dramatic development in musicality that goes far beyond its class.

L-507Z combines advanced technology and sophisticated functionality.

Our new, innovative Z series integrated amplifier generation begins with this superb model.



Our latest amplification feedback engine brings music to life with LIFES Version 1.0



Luxman will celebrate our 100th anniversary in 2025 and we are proud to announce the successor to our ODNF* feedback circuitry, which has contributed to the audio quality of our amplifier products since 1999. We have developed a new amplifier feedback circuit, LIFES*, which has acquired realistic, fresh and rich musicality and overwhelming audio performance. LIFES is based on the technical concept of our epoch-making ODNF circuit and realizes excellent, dynamic characteristics without feeding back any of the original audio input signal to the main amplifier, achieving a remarkably natural sound quality, almost if it were a non-feedback equipped circuit. The design has been conceived and expanded upon from first principles using simulation technology and painstaking research. By repeatedly auditioning, rigorously scrutinizing and combining specially selected components, we have achieved supreme performance characteristics and a level of quality suitable for use in Luxman's next-generation products. In producing LIFES Version 1.0, by carefully reimagining the entire circuit, we succeeded in reducing the number of paralleled elements while improving performance. The distortion in the amplification stage has been reduced to less than half of our previous system. The output stage features a 3-stage Darlington triple-paralleled push-pull configuration and achieves a class AB power output of 110W+110W (8 Ω) and 210W+210W (4 Ω). The high output power, comparable to that of a separate power amplifier, effortlessly realizes a natural soundstage, full of energy, to confidently drive any compatible speaker system, and bring out the best of its characteristics.

^{*}ODNF stands for "Only Distortion Negative Feedback".
*LIFES stands for "Luxman Integrated Feedback Engine System".

Chassis housing design that asserts the identity of the series

Large needle VU level meter and 7-segment LED

Needle-type analog VU meters are a symbolic design statement of Luxman's solid state integrated amplifiers. The L-507Z is equipped with a large dual meter with bright LED back-lighting and high response characteristics. We have adopted such a display so the movement of the needles synchronizes with the dynamics of your music. In addition, newly included 7-segment LEDs display the attenuation level in



between the left and right level meters so that the current attenuation amount can be easily seen from the listening position. The level meter back-lighting and LED display can be turned on and off using the remote control.

Precision hairline finished aluminum top panel

The rectangular chassis housing design features an ultra-thick front panel with a high-quality, blasted white finish. This has become a brand identifier of current Luxman products, with a delicate hairline finished aluminum top panel, a luxurious exterior design adopted for our high-grade amplifiers. The large ventilation slots on the top panel provide sufficient air flow and the entire chassis housing is



fabricated from aluminum panels, providing excellent heat dissipation, ensuring the stable operation of this product.

New, high-quality sound technology and features to enhance your listening experience



New LECUA1000

Luxman's New LECUA1000 88-step, electronically controlled attenuator is integrated into the amplifier circuit minimizing sound quality degradation over the full range of volume control. The output section of the preamplifier is equipped with discrete buffer circuitry that confidently drives the subsequent power amplifier stage.




Highly regulated power supply circuit

A highly stable, custom made El-type power transformer and newly developed, large-capacity filter capacitors (10,000µ Fx 8) are combined in the power supply unit, which provides instantaneous current supply and voltage stability, easily meeting the demands of dynamic music reproduced through capable speakers

Luxman's original technologies

The L-507Z employs many of Luxman's unique technologies. Beeline construction directs audio input signals via the optimum shortest route through to the speaker output and non-angled circuit board tracing realizes smooth current transmission. A loop-less chassis structure isolates the effects of ground impedance.



Various functions, switching and controls

The L-507Z features a variety of functions, such as the built-in, newly developed MM/MC compatible phono amplifier circuit that supports high-quality analog playback. Sensitive tone controls, L balance control and a loudness function are convenient for sound quality adjustments. The separate function uncouples the pre and power amplification system and a new mute button has been added to the front panel.



LECLIA MUTE PHONES:1 PHONES:2

Newly designed parallel headphone outputs

In addition to the standard ϕ 6.3mm output, a new ϕ 4.4mm output has been added, with independent left and right ground wiring that greatly improves L-R separation for the listener who wants to enjoy truly three-dimensional sound.



High-quality input terminals

The RCA input terminals for LINE-1 are made from a copper alloy which delivers the conductivity of copper and durability of brass, providing support for audiophile grade cables (20mm pitch for LINE-1 and 18mm pitch for LINE2, 3 and 4).



Large, low resistance, parallel-configured speaker relays transmit the high driving force of a large-scale output circuit without loss. The damping factor has also been improved by direct wiring to the speaker terminals using our proprietary OFC wire that realizes natural signal transmission.



Cast iron feet

The cast iron feet easily support the weight of the L-507Z and they protect delicate music signals from unnecessary vibration due to a characteristic of the design's density gradient, gradually decreasing from the center to the periphery, which makes resonance less likely to occur.



Ergonomic aluminum remote control

The substantial, ergonomic aluminum alloy remote control can also operate compatible LUXMAN CD players released after 1996.



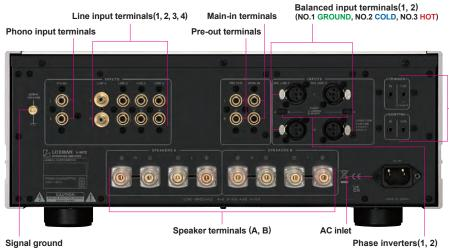








Internal configuration



TRIGGER

12 Volt trigger input / output terminal

Powering on and off compatible devices can be achieved via connections over a commercially available 3.5mm monaural mini jack cable.

Control input / output terminal Remote control operations can be sent to a compatible Luxman product connected via commercially available 3.5mm monaural mini jack cable.



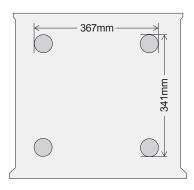
Remote control RA-17A

*Rear panel: European Model

SPECIFICATIONS

Rated output	110W + 110W (8Ω),
•	210W + 210W (4Ω)
Input sensitivity/	PHONO (MM): 2.5mV/47kΩ
input impedance	PHONO (MC): 0.3mV/100Ω
	LINE : 180mV/47kΩ
	BAL.LINE : 180mV/79kΩ
	MAIN IN : 1.05V/47kΩ
Output voltage	PRE OUT : 1V
Frequency response	PHONO : 20Hz to 20kHz (±0.5dB)
	LINE : 20Hz to 100kHz (within -3dB)
Total harmonic distortion	0.007% or less (8Ω, 1kHz)
	0.03% or less (8Ω, 20Hz to 20kHz)
S/N ratio (IHF-A)	PHONO (MM): 91dB or more
	PHONO (MC): 75dB or more
	LINE : 105dB or more
Volume adjustment	New LECUA1000
Amplification feedback circuit	LIFES 1.0
Output configuration	Bipolar 3-parallel push-pull
Damping factor	300

Max. amount of tone control	BASS: ±8dB at 100Hz
	TREBLE: ±8dB at 10kHz
Power supply	230V~(50Hz) / 115V~(60Hz)
Power consumption	350W
	86W (under no signal), 0.4W (at standby)
External dimensions	440(W) x 178(H) x 454(D) mm
	front side knob of 20mm and rear side terminal of 27mm included in depth
Net weight	25.4kg (main unit)
Accessories	Remote control (RA-17A)
	Power cable
Speaker terminal	Width of part a: 15mm or less
Supported Y-lug terminal	Width of part b: 8mm or more
dimension	a b
	* Connection may not be performed depending on the shape of the Y-lug terminal.



- * Slide the phase selector switch to the INVERT position to make the balanced input terminals pin No 2 to change to HOT, and No. 3 to COLD.

 * Meter lighting, monaural, subsonic, and loudness can be switched with the remote control.

 * Specifications and appearance are subject to change without notice.

 * The products listed in this catalog do not include line cables. Please purchase cables separately.

LUXMAN CORPORATION, 1-3-1 Shinyokohama, Kouhoku-ku, Yokohama-shi, Kanagawa 222-0033, Japan Tel: +81-45-470-6980 Fax: +81-45-470-6997 www.luxman.com

LUXMAN reserves the right to alter the design and specifications without notice. All rights reserved LUXMAN CORPORATION





Safety Cautions

To ensure correct use of this product, read the "Owner's Manual" prior to use. Failure to follow all safeguards can result in fire, electric shock, or other accidents.